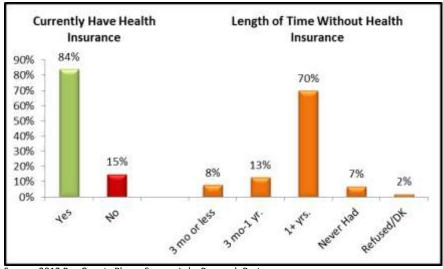
Adult Health Insurance Coverage and Preventive Care in Bay County



2012 Community Health Assessment Data at a Glance



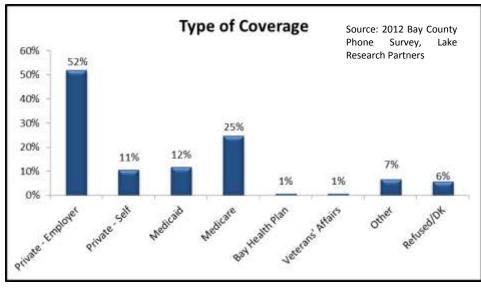
15% of Bay County adults surveyed **DO NOT** have health insurance.

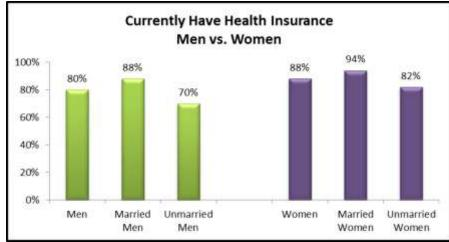
7 in 10 surveyed have been without health insurance for one or more years.

Source: 2012 Bay County Phone Survey, Lake Research Partners

More than half of Bay County adults surveyed get their health insurance from their employer or their spouse's employer.

1 in **4** receive their insurance from **Medicare**.





Source: 2012 Bay County Phone Survey, Lake Research Partners

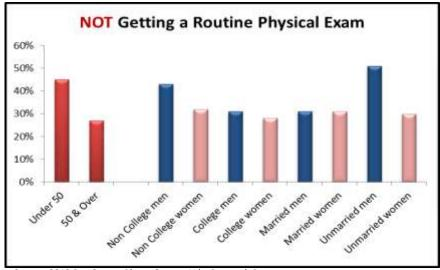
80% of men and **88% of women surveyed** currently have health insurance.

A larger percentage of married men and women have health insurance than do unmarried men and women.

Adult Health Insurance Coverage and Preventive Care in Bay County



2012 Community Health Assessment Data at a Glance



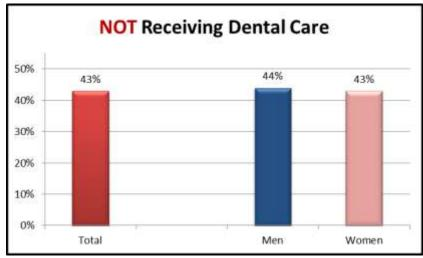
80% of surveyed men report they currently have health insurance yet 4 in 10 report they are not getting a routine physical exam or dental care.

Source: 2012 Bay County Phone Survey, Lake Research Partners

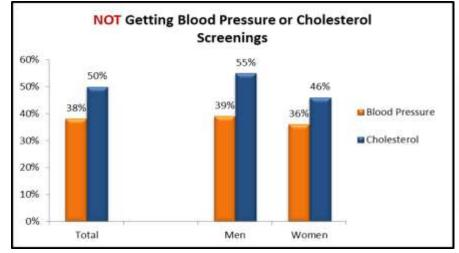
43% of surveyed Bay County Adults are **NOT** receiving dental care.

Nearly 4 in 10 are NOT getting their blood pressure checked yearly. This is represented equally across both men and women.

Half of surveyed Bay County adults report they are **NOT** getting their **cholesterol** levels checked on a yearly basis.



Source: 2012 Bay County Phone Survey, Lake Research Partners



More than half of Bay County men surveyed are NOT getting their cholesterol levels checked regularly.

Source: 2012 Bay County Phone Survey, Lake Research Partners